CULUTING RATE OF CHANGE FROM IT GRAPH

Amount Earned (\$)

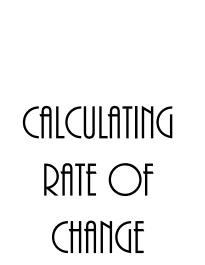
240

280 350

Time Worked (h)

Worker's Earnings

Calculate the rate of change.



100

200

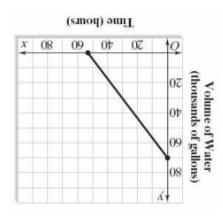
Calculate the rate of change.

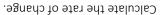
994

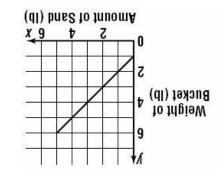
OST gniqqid2

Extra Weight

09 07 20







Calculate the rate of change.

Calculate the rate of change.



Calculate the rate of change.

