

WINTER 6X6 SUDOKU - EASY

Fill in the empty spaces in each puzzle so that each row, each column, and each 2x3 block contains the letters in the winter word written above the puzzle.




WINTER 6X6 SUDOKU - MEDIUM

Fill in the empty spaces in each puzzle so that each row, each column, and each 2x3 block contains the letters in the winter word written above the puzzle.



WINTER 6X6 SUDOKU - HARD

Fill in the empty spaces in each puzzle so that each row, each column, and each 2x3 block contains the letters in the winter word written above the puzzle.



M + A + T + H =

Т

Т

R

F

G